
Everything You Need to Know About Cataract Surgery: A Comprehensive Guide



The Truth about Cataract Surgery: Everything you NEED to know about Cataract Surgery! by Carol Kicinski

***		4 out of 5
Language	:	English
File size	:	33093 KB
Screen Reader	:	Supported
Print length	:	108 pages
Lending	:	Enabled



Cataracts are a common eye condition that affects millions of people worldwide. They can cause blurred vision, glare, and difficulty seeing at night. Cataract surgery is a safe and effective way to remove cataracts and restore vision.

What Causes Cataracts?

Cataracts are caused by a build-up of protein on the lens of the eye. The lens is responsible for focusing light on the retina, the light-sensitive tissue at the back of the eye. As the cataract grows, it can block light from reaching the retina, causing blurry vision.

Symptoms of Cataracts

The symptoms of cataracts vary depending on the size and location of the cataract. Common symptoms include:

- Blurred vision
- Glare
- Difficulty seeing at night
- Double vision
- Fading colors

Diagnosis of Cataracts

Cataracts are diagnosed with a comprehensive eye exam. Your doctor will dilate your pupils and examine your eyes with a special magnifying lens. He or she will also ask you about your symptoms and medical history.

Treatment for Cataracts

Cataract surgery is the only way to remove cataracts and restore vision. The surgery is usually performed on an outpatient basis, meaning you can go home the same day. During the surgery, your doctor will make a small incision in the eye and remove the cataract. He or she will then insert an intraocular lens (IOL) to replace the natural lens.

Recovery from Cataract Surgery


Most people recover from cataract surgery quickly and without complications. You may experience some discomfort for a few days after the surgery, but this can be managed with pain medication. You will need to wear an eye patch or shield for a few days to protect your eye while it heals.

Risks and Complications of Cataract Surgery

Cataract surgery is a very safe procedure, but there are some risks and complications associated with the surgery. These include:

- Infection
- Bleeding
- Swelling
- Glaucoma
- Retinal detachment


Cataract surgery is a safe and effective way to remove cataracts and restore vision. If you are experiencing symptoms of cataracts, talk to your doctor about whether surgery is right for you.



The Truth about Cataract Surgery: Everything you NEED to know about Cataract Surgery! by Carol Kicinski


****		4 out of 5
Language	;	English
File size	;	33093 KB
Screen Reader	;	Supported
Print length	;	108 pages
Lending	:	Enabled





Discover the Unbreakable Bond Between a Mother and Her Son in "Praying and Praising Mama"

Delve into an extraordinary narrative that celebrates the power of love, faith, and family in "Praying and Praising Mama." This captivating book will touch your...



It's a New Day Every Ten Minutes: Transform Your Life with Mindfulness

In the tapestry of life, we often get caught up in the threads of the past and the worries of the future, losing sight of the present moment. This...